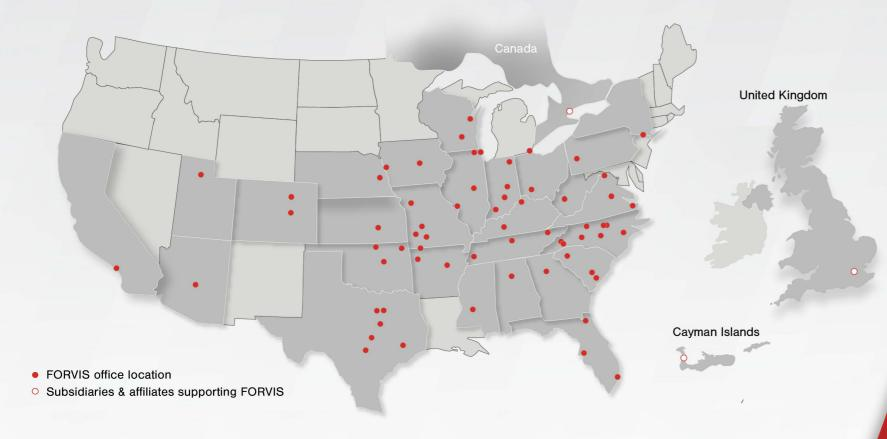
## FORV/S®



#### Bring Your Data Alive in 2024 With Power Bl

January 25, 2024

#### Global Presence & Reach



#### **Subsidiaries & Affiliates Supporting FORVIS**

FORVIS Capital Advisors, LLC

FORVIS Wealth Advisors, LLC

- FORVIS Global Advisory Canada ULC\*\*
- FORVIS Global Advisory Ltd. UK\*\*

TALENT SHIFT, LLC



**Top 10** 

U.S. Public Accounting Firm \*

States + Canada, U.K., & \*\* Cayman Islands

10+ Industries

68

Markets

500+

6,000+

Partners & Principals

**Team Members** 



alliance of independent accounting firms that offers multinational clients access to resources around



#### **Business Technology Solutions**

Business Technology Solutions at **FORVIS** provides enterprise resource planning (ERP) and customer relationship management (CRM) platform analysis, design, implementation, upgrade, training, and support services.

In addition, our Insights & Automation services include business intelligence (BI) and robotic process automation (RPA) assessments, implementations, and training. Microsoft Partner









From sales forecasting to financial reporting, learn what CRM and ERP technologies can do.



#### **Meet the Presenter**



**Charles Allen**Senior Managing Consultant

713.499.4629 charles.allen@forvis.com



## FORV/S®



#### Bring Your Data Alive in 2024 With Power Bl

January 25, 2024

#### **Objectives**

- Describe how the insights feature is used to get answers to questions
- Explain how users can get notifications about report results
- Define how artificial intelligence & ad hoc reporting can be used in Power BI



### **Agenda**

9:00 a.m. CT

Insights

9:20 a.m.

Ad Hoc Reporting

9:35 a.m.

**Notifications & Sharing** 



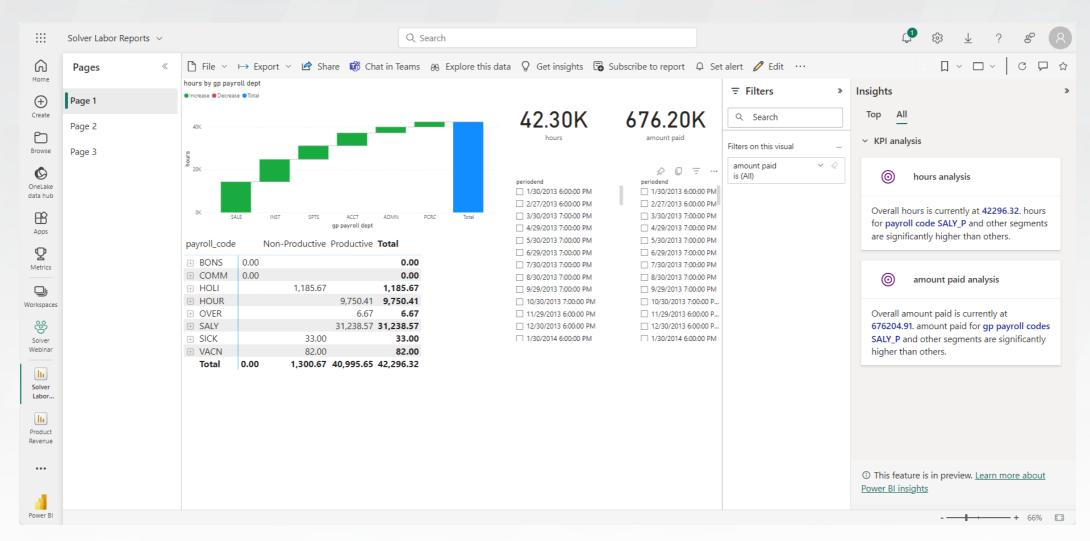
- Al-enabled functionality
- Helps you spot trends & anomalies
- Part of Power BI Premium

Find insights in your reports – Power BI | Microsoft Learn



- Individual visuals
- Dashboard tiles
- Datasets
- Data models









## Ad Hoc Reporting



#### **Ad Hoc Reporting**

- Power BI Desktop
- Explore this data



#### **Power BI Desktop**

- Provides users the ability to create reports
- Ensure the users have the proper data set
- Ensure measures are provided

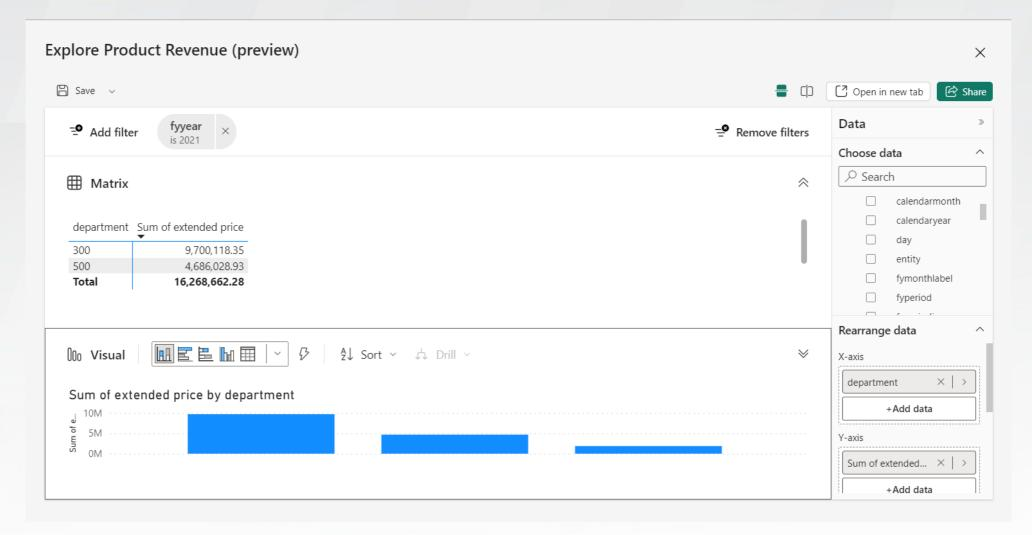


#### **Explore This Data**

- Used in Power BI Online
- November 2023 release



#### **Ad Hoc Reporting**







# Notifications & Sharing



#### **Notifications & Sharing**

- Share Power BI Desktop Files
  - Report Subscriptions
  - Share a Dashboard
- Chatting With Teams

FORV/S

#### **Subscriptions**

- Reports or Dashboards
- Subscribe for yourself & others
- Email notifications





#### What's Next

Better Reporting: How NetSuite & Solver Can Help

February 13 10 a.m. CT



FORV/S

## Questions?



## Thank you!

forvis.com

The information set forth in this presentation contains the analysis and conclusions of the author(s) based upon his/her/their research and analysis of industry information and legal authorities. Such analysis and conclusions should not be deemed opinions or conclusions by FORVIS or the author(s) as to any individual situation as situations are fact specific. The reader should perform its own analysis and form its own conclusions regarding any specific situation. Further, the author(s) conclusions may be revised without notice with or without changes in industry information and legal authorities.

FORVIS is a trademark of FORVIS, LLP, registered with the U.S. Patent and Trademark Office. © 2023 FORVIS, LLP. All rights reserved.

FORV/S

Assurance / Tax / Consulting